

AYURLINE

e-ISSN: 2456-4435

July- Sept. 2021 Vol. 05th Issue:3rd

International Journal of Research in Indian Medicine

Role of Dashmool Taila Janubasti in Janu Sandhigat vata Pravin Ashok Mali*¹, Kunal Patil², Dinesh Mali³,

- 1. Principal, Professor & HOD, Dept. of Kayachikitsa
- 2. HOD & Reader, Dept. of Shalyatantra,
- 3. Lecturer, Dept. of Shalyatantra,

K.D.M.G.S. Ayurvedic College, Chalisgaon, Dist- Jalgaon, M. S., India

*Corresponding author: <u>drpravinmali79@gmail.com</u>

Abstract:

Due to sedentary lifestyle and lack exercise oseto-artritis sandhigat *vata* is common in productive age group Sandhigata vata is a common vata predominant disorder. It begins asymptomatically in 2nd & 3rd decade . 90% of all people have radiographic features in the weight bearing joints mainly the knee joint by the age of 40. In Sandhigata vata mostly janusandhi and some other major joints i.e.hip, knee, shoulder etc. are involved. Out of these janu sandhi is commonly involved since it is weight bearing of ioint and improper habit and walking. standing Janu Sandhigata vata is caused by 2 factors i.e. a) Avarana janya and b) Dhatu kshaya janya. In this trial dhatukshaya janya Sandhigata vata was taken ,which is also known as

nirupstambhit ianu Sandhigata vata i.e osteoarthritis). overcome this problem patients take regularly take NSAIDS. analgesic drugs and steroids to relive the pain, but do not achieve good health. As there is no cure or ideal conservative management for this disease, this study definitely have good clinical results over the modern medicine.

KEYWORDS - Nirupstambhit januSandhigata vata, janu basti, Dashmool oil.

Introduction:

Acharya Charak has described bahiparimarjan chikista for various diseases. Janu basti (external oleation) is the one type bahiparimarjan chikista .To prove its efficacy on januSandhigata vata 6 patients were selected with classical symptoms janu Sandhigata from Kayavata

OPD of chikitsa K.D.M.G.S Medical Ayurvedic College, Chalisgaon. Two of course Dashmool tail *janu*basti was planned,1st course for 7 days after a gap of 1week again 2 7days. Assessment of result was done on the subjective and objective parameters. . Significant changes were observed in subjective & objective parameters.. Subjective parameters included (5) i.e. (1) Vatapurnadrutisparsha. (2)shotha (3)shool.(4)Akunchana prasarana janya vedana Acharya Charak has mentioned common treatment for vatavyadhi i.e. repeated use of snehan & swedana, Basti & mrudu virechan,(1) while acharya Sushrut has mentioned the treatment for Sandhigata vata clearly as snehana, AID'S, tuberculosis, uncontrolled upanaha, agnikarma, bandhana & unmardana.(2) Acharya Vagbhat has also mentioned snehan, swedan and mr du samshodhan in vataj vyadh Role of janu basti in janu vata is based Sandhigata Bahiparimarjan chikista advocated by acharya Charak (Ch.su.11/55).

AIMS & OBJECTIVES:

Aims: To study the management of januSandhigata nirupastambhit vata with Dashmool taila janu basti.

Objectives: 1. To study the efficacy of Dashmool taila janu basti in januSandhigata vata. 2. To study

the action of janu basti in januSandhigata vata.

MATERIAL & **METHOD** 1) Selection of patients: Patients were selected randomly with symptoms of januSandhigata vata irrespective of their age, religion, & sex etc. Patients were then subjected to detailed clinical history on the basis of specially prepared case proforma. Inclusion criteria: Patients with pratyatmak lakshana of nirupastambhit januSandhigata vata were selected. 2. Age between yrs were included. to 70 Exclusion criteria: 1. patients suffering from diseases like amavata. vatarakta & kroshtukshirsha were excluded

- 2. patients with condition like diabetes mellitus. uncontrolled hypertension and pregnancy were excluded.
- 3. patients with secondary osteoarthritis of diseases such as rheumatoid arthritis, malignancy & trauma were excluded.

Material: Collection of following materials are required for the of execution the smooth procedure.masha(black gram flour) 500gm Dashmool oil 300ml Fiber yantra(ring), cotton one small bundle.

METHOD (janu basti procedure): First masha pishti was prepared by

pg. 2

adding adequate quantity of water to the black gram flour. Patient was asked to sit erect and extend the lower limb the table on comfortably. The affected knee was exposed properly. Then the fiber mantra(janubasti yantra) was placed over the janu sandhi. The gap between ring and patient's skin was properly sealed with black gram paste. It prevents the leakage of medicine retained in the cavity. The height of the janubasti yantra was 4angula. The bowel containing Dashmool oil was heated indirectly by keeping over hot water. Then gently heated luke warm oil was poured slowly and carefully on the janusandhi along the side of the bastiyantra. The heat of the oil was sufficient enough (.45°c) to be ray of knee joint 2) Womac tolerated by the patient. The level of oil was 2angula above the highest point inside the cavity. As time passes the oil gets cooled and it is replaced with the heated oil every 5minutes so that the constant temperature maintained was through out the procedure. This procedure was carried out for 35minutes. After the specified time Dashmool oil was removed from the basti yantra and then basti After was removed. yantra removing the dravya and basti massage done yantra was

circular motion for 5 min. covering the whole aspect of knee joint.



Of CRITERIA ASSESSMENT: SUBJECTIVE PARAMETERS: 1. Vatapurnadrutisparsha (crepitition) 2. shotha (swelling) 3. shool (pain)

Akunchana prasarana vedana.(pain during extension & flexion of joint)

OBJECTIVE PARAMETERS: 1) grading.

GRADATION **CHART** FOR SUBJECTIVE PARAMETERS:

Vatapoornadrutisparsha (crepitation)

- 1. No crepitus- 0
- 2. Palpable crepitus-1
- 3. Audible crepitus-2
- 4. Always audible crepitus 3

Shotha (swelling) in joint

pg. 3

- 1. No swelling- 0
- 2. Slight swelling- 1
- 3. Moderate swelling-2
- 4. Severe swelling-3

Shoola (pain)

- 1. No shoola -0
- 2. Mild shoola 1
- 3. Moderate shoola -2
- 4. Severe shoola 4.

Akunchan prasaranjanya vedana

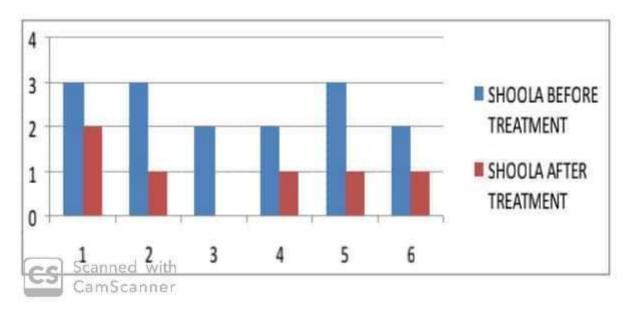
- 1. No pain-0
- 2. Pain without winching of face-1
- 3. Pain with winching of face-2

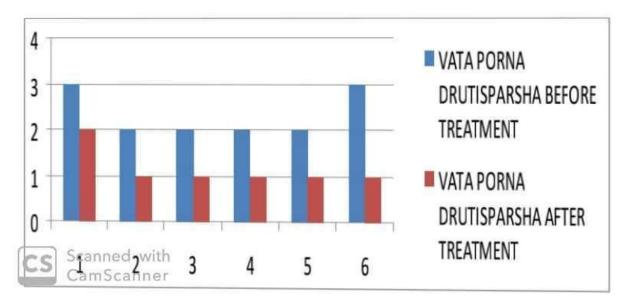
4. Prevent complete flexion-

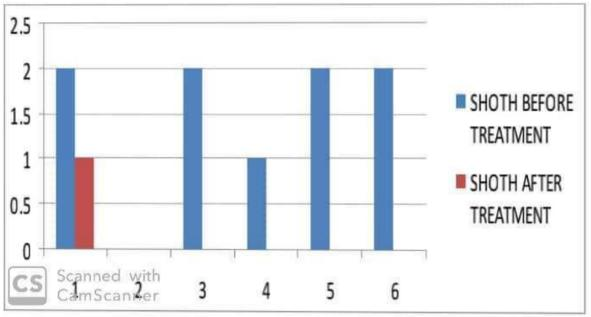
Statistical analysis: On the basis of subjective parameters (symptoms) & objective parameters (womac grading) statistical analysis was done by Wilcoxon signed rank test method and following results were obtained..

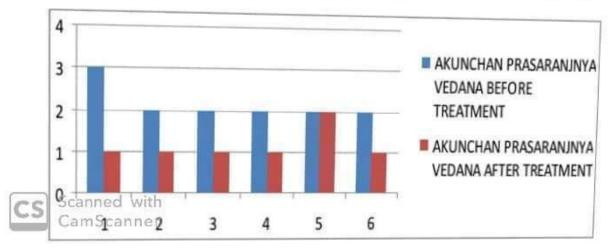
SUBJECTIVE PARAMETERS:

SYMPTOMS	MEAN BT	MEAN AT	% RELIEF	S.D	S. E.	T VALUE	P VALUE
VATA PORNA	2.33	1.17	50	0.408	0.17	7	0.0009
DRUTISPARSHA							
SHOTH	1.5	0.17	89	0.816	0.33	4	0.0103
AKUNCHAN	2.17	1.17	46	0.632	0.26	3.873	0.0117
PRASARANJNYA	2.17	1.17	10	0.032			
VEDANA							
SHOOL	2.5	1	60	0.5477	0.22	6.708	0.0001
	2.3	1	MARCH	U. PT / /			





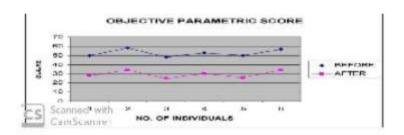




OBJECTIVE PARAMETER

MEAN BT	MEAN AT	% RELIEF	S.D	S.E.	T VALUE	P VALUE
		11	0.7527	0.21	75 29	0.0212
52.67	29.5	44	0.7527	0.31	75.38	0.0313

Using the Wilcoxon Signed rank test, the pvalue is 0.0313 and hence we can say that the treatment was effective for the objective parameters. Also using the "paired t test", we get p < 0.0001(t cal = 75.3879) which is highly significant and hence the treatment is said to be effective.



RESULT

It was observed that the Dashmool taila janu basti was very much beneficial to reduce the intensity of drutisparsha, shoth. vataporna shula, prasaran, akunchan vedana. The effect was long lasting after followup also. The Womac scale showed marked improvement after the treatment. Amongst the 6 patient with the Dashmool taila janubasti 4patient got excellent relief & 2 got moderate relief statistically. No significant changeswere observed in X ray finding.

DISCUSSION CONCLUSIONS

Sandhigata vata is described as a vatavyadhi in all samhitas sangrahagranthas. Various aharaja, viharaja, manasika. & other vataprakopaka Nidan are mentioned in detail which causes Sandhigata vatavyadhi. specially occurs in vriddha avastha in which dhatukshaya takes place which leads to vata prakopa. Vata asthi have ashraya ashrayi sambandha. That means vata is situated in asthi. In vriddha avastha increased vata diminishes the sneha from its asthi dhatu by its opposite qualities to sneha. Due diminution of sneha, kha vaigunya(

&

rikta srotas) occurs in asthi which is responsible for the cause of Sandhigata vata in the weight bearing joints especially janusandhi causing januSandhigata vata. Janu basti is kind of bahva snehan and swedan procedure.Snehan mainly acts against ruksha guna caused by vata and Swedan mainly act against sheeeta guna It also reduces Stambha and Gauravta. Dashmool has Vatashamak and Vedanasthapan property.(6) Shoola (pain) was subsided due to shaman of vata which is prime reason for shoola,. Joint stiffness is reduced by ushna veerya of Dashmool and warmth produced during the procedure. Thus reduced in pain patient. Janu basti with Dashmool Snigdha property that taila has would have lead to the reduction in crepitus which is caused due to Ruksha guna of Vata. Acharya Charak has advocated use of Dashmool in vataj vyadhi follows (7)Dashmool tail is used in vataj vyadhi for massage & puran, here in *janu* basti this oil is used as (retention of oil). puran In Dashmool tail janu basti oil is absorbed through skin & produce action according to properties of Dashmool(8). Dashmool has vedana sthapana,

shothahar & rasayan properties. . This helps in vata shaman and nourishes dhatu due to its brimhan property. Because of shoolahara shothahara effects Dashmool tail upashaya occurs. JanuSandhigata vata being a vataj vyadhi with dhatukshaya as its resultant, Snehan would be an ideal line of treatment. Janu basti may act as Snehan and Swedan, since in this disease vata is predominant so as degeneration. Kshaya of snehadi guna is seen. Snehan helps in bringing

of vata which is prime reason for shoola,. Joint stiffness is reduced by ushna veerya of Dashmool and warmth produced during the procedure. Thus reduced in pain taila has Snigdha property that back the sthanik kapha dosha to normalcy due to its similarities in tits gunas. As Bahi-parimarjan Chikitsa Dashmool taila *janu* basti to normalcy due to its similarities in the patient of the symptoms and stiffness improves the gait of the symptoms. Antah parimarjan chikitsa should be added.

REFERENCE

- 1. CHARAK SAMHITA Vol. 2 Chikitsasthan Author Bramanand Tripathi Ref. ch. Sm. Chik.sthan 28 ,pg.no.954
- 2. Sushruta samhita Chikitsa sthan By Anant Ram Sharma CHAUKHAMBA SUBHARATI (Su chi 4/8) Pg no 205.
- 3. Ashtang Hridaya Sutrasthan By P.G .Athawale (A.H Su 13/1-3)
- 4. CHARAK SAMHITA Vol. 1 Sutrasthan Author Pt. Kashinath

Chakhambha Shastri Bharati pg.no.239 (Ch.su.11/55)

- 5. CHARAK SAMHITA Vol. 2 Chikitsasthan Author Bramanand Tripathi Ref. ch. Sm. Chik.sthan 28/37 Pg no 942
- 6.Aushadhi Sangraha By **GANESH** VAMAN **DESAI** Rajesh Publication Part 2 pg no 105
- 7. CHARAK SAMHITA Vol. 2 Chikitsasthan Author Bramanand Tripathi Ref. ch. Sm. Chik.sthan 28/134 Pg no 963
- 8. Ghosh TK, Banga AK. Methods of enhancement of transdermal drug delivery: part IIA, chemical enhancers. permeation Techno.17(4), 1993. 62.

Conflict of Interest: DOI Source of funding: Non

https://doi.org/10.52482/ayurline.v5i03.554 Nil

Cite this article:

Role of Dashmool Taila Janubasti in Janu Sandhigat vata Pravin Ashok Mali, Kunal Patil, Dinesh Mali

Ayurline: International Journal of Research In Indian Medicine 2021; 5(3):01-08

